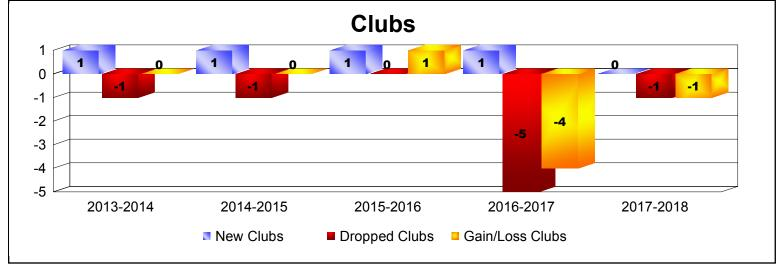
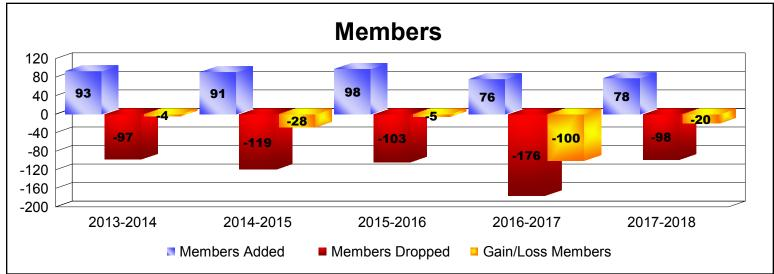
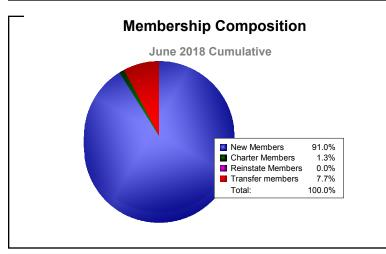
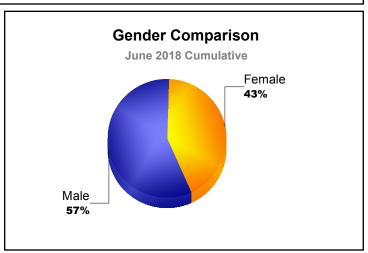
District O 4 As of June 2018 Cumulative

Year	New Clubs	Dropped Clubs	Gain/ Loss Clubs	New Members	Charter Members	Reinstate Members	Transfer Members	Total Member Added	Total Members Dropped	Gain/ Loss Members
2013-2014	1	-1	0	66	22	4	1	93	-97	-4
2014-2015	1	-1	0	65	22	1	3	91	-119	-28
2015-2016	1	0	1	76	20	2	0	98	-103	-5
2016-2017	1	-5	-4	50	22	1	3	76	-176	-100
2017-2018	0	-1	-1	71	1	0	6	78	-98	-20
Average	1	-2	-1	66	17	2	3	87	-119	-31









MBR0065 Page 1 of 1 8/27/2018 9:27:49AM